


Quick Reference Guide

EndNote Basic

Cite While You Write



About EndNote Basic

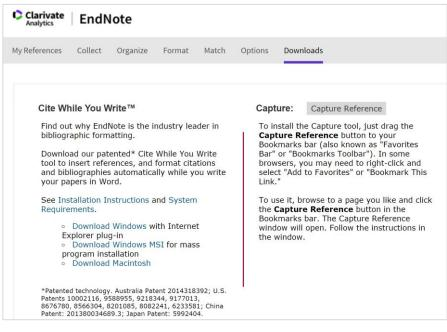
EndNote basic is our freely available online reference manager, online counterpart to *EndNote* desktop. It reduces the time you spend searching, updating, and cleaning your research and formatting documents. *EndNote* basic users can create an online library with up to 50,000 references and up to 2GB of attachments.

There are two versions of *EndNote* basic.

- The free version of *EndNote* basic has 21 styles and a limited number of filters and connection files. This version is available to anybody, with no other purchase required.
- The version of *EndNote* basic available as part of the *Web of Science* has thousands of styles and hundreds of filters and connection files. This version is accessible by those whose institution has a subscription to the *Web of Science*.

Save time by using Cite While Your Write

The Cite While You Write plug-in allow you to instantly insert references and format citations and bibliographies while you write your manuscript in Word. The plug-in is available for download in your *EndNote* basic account:

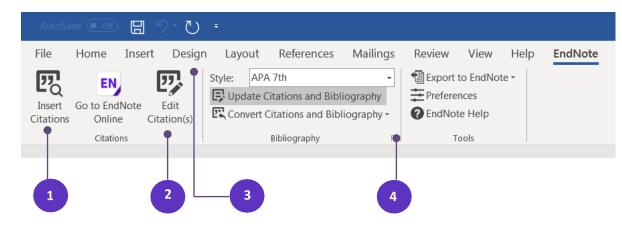


The Cite While You Write plug-in is compatible with:

- Microsoft Word
- Windows OpenOffice Writer
- Windows LibreOffice
- Apple Pages

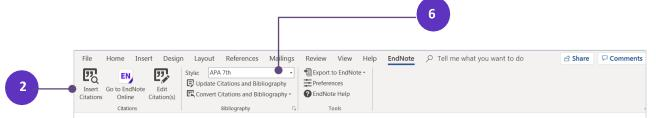
More details about compatibility: https://endnote.com/product-details/compatibility/

Cite While You Write plug-in: Basic Functions



- 1. Insert Citations: find and select citation and insert them into your manuscript
- 2. Edit Citations to add information such as page number or remove a reference from a group of citations
- 3. Reformat your entire paper and bibliography with one click. You can choose from thousands of available styles.
- 4. Change the title, font and size of the bibliography.

Insert Citations to Your Manuscript and Change the Style



This is my best article, and I use it for demonstrating, how Cite While You Write plug in can save time when writing a publication. When you choose the EndNote X9 ribbon, you can easily start inserting citations by clicking on the Insert Citation button.

Cite While You Write plug in also enables you to make changes to inserted citations, format them as well as delete.

- 1. Choose the place in your manuscript, where you would like to insert a citation.
- 2. Click "Insert Citations".

EndNote Find & In:	sert My Referen	ublication. When you choose the E	x		
brexit		Find 3			
Author	Year	Title			
D'Silva	rear	Intercultural Communication, Identity, and Social Movements in the Digital Age	=		
Great Britain, Parlia.		The future of Scottish agriculture post-Brexit : Government Response to the Committee's Ninth Report of the Session			
Great Britain, Parlia		Brexit : the financial settlement : 2nd Report of Session 2019-20. Volume 1, Report			
		Who were those People?': The Labour Party and the Invisibility of the Working Class			
Hayhurst					
Kiessling Lankhuizen		Brexit in the channel: Europe cut off: a young German scientist's perspective			
	······································				
Latorre Trade and foreign direct investment-related impacts of Brexit					
Tomlin	Steingass Too Effective for Europe? The UK, Norm Advocacy and the Case of EU International Cooperation				
Hakim	2015	Looking beyond Brexit : bringing the country back together BREXIT AND GREXIT: IMPLICATIONS FOR THE PHARMACEUTICAL INDUSTRY			
	2015				
Armstrong Csaba	2016	The Impact of Possible Migration Scenarios after 'Brexit' on the State Pension System			
Dahrowski	2016	THE EU AT SIXTY: A WATERSHED OR BUSINESS AS USUAL? (COMPARING GREXIT TO BREXIT)			
Dallago	2016	THE FUTURE OF THE EUROPEAN UNION: TOWARDS A FUNCTIONAL FEDERALISM	Ŧ		
₹	2016				
	Journal Article				
	Hakim, P.				
	Georgitseas, N. Degun, R.		Ξ		
	Suponcic, S.				
	2015 REVIT AND GREY	IT: IMPLICATIONS FOR THE PHARMACEUTICAL INDUSTRY			
	Value in Health				
	18 7		-		
13500.	,	5 Insert Cancel Help			
Library: EndNote		174 items in l	lis ""		

- 3. Search for the citation using keywords, author names, publication year etc.
- 4. The searchbox will show you all publications in your *EndNote* basic Library, that fits your search.
- 5. Select the correct citation and click **Insert**.
- 6. The *"Style"* shows you the recently used bibliographic style. The dropdown list will open you the recently used styles. The *"Select Another Style"* will open up thousands of bibliographic styles supported by *EndNote* basic.

Edit Citations

EndNote Edit & Manage Citations	on, you can	easily start 💌
Citation	Count Library	
(Hakim, Georgitseas, Degun, & Suponcic,	, 2015)	
👚 🖶 Hakim, 2015, BREXIT AND	. 3 Traveling Library	Edit Reference
(Dabrowski, 2016)		Edit Library Reference
💽 💽 Dabrowski, 2016, THE FUT	. 3 Traveling Library	Remove Citation
(Begg, 2017)		Insert Citation
👚 🖶 Begg, 2017, Making Sense	3 Traveling Library	Update from My Library.
Edit Citation Reference	de year •	2
Suffix:		
Pages:		
	3	OK Cancel Help
Totals: 3 Citation Groups, 3 Citations, 1 Re	eference	

- 1. Choose "Edit Reference" to remove or add another citation to the existing one.
- 2. For updating your citation by excluding author, year or adding page number, use the Edit Citation (bottom) part of the window.
- 3. By clicking *"OK"* you confirm the changes.

Contact our experts today:

+1 215 386 0100 (U.S.) +44 (0) 20 7433 4000 (Europe)

webofsciencegroup.com

C 2020 Clarivate Analytics. Web of Science Group and its logo, as well as all other trademarks used herein are trademarks of their respective owners and used under license.